

Elmacon

Melania Alvarez University of British Columbia

Divisibility Lemma:

- Suppose A is divisible by k. _____fB is divisible by k A + B is divisible by k

The Division is very powerful.

- $\begin{array}{ccc} \underline{Ex} & & |s & 384 & divisible & by & 6? \\ & & 360 & is \\ & & 360 & is \\ & & & 384 & is \\ & & & & & 384 & is \\ & & & & & & & \\ & & & & & & & \\ & & & & & & & \\ & & & & & & & \\ & & & & & & & \\ & & & & & & & \\ & & & & & & & \\ & & & & & & & \\ & & & & & & & \\ & & & & & & & \\ & & & & & & & \\ & & & & & & & \\ & & & & & & & \\ & & & & & & & \\ & & & & & & & \\ & & & & & & & \\ & & & & & & & \\ & & & & & & & \\ & & & & & & & \\ & & & & & & \\ & & & & & & \\ & & & & & & \\ & & & & & & \\ & & & & & & \\ & & & & & & & \\ & & & & & & \\ & & & & & & \\ & & & & & & \\ & & & & &$

Use the lemma:

• Is 4284 divisible by 6?

Is 168 divisible by 8?

3648 and 4260 are divisible by 6, is 3648 + 4260 divisible by 6?

Divisibility Rules	
A number is divisible by	
2	If last digit is 0, 2, 4, 6, or 8
3	If the sum of the digits is divisible by 3
4	If the last two digits is divisible by 4
5	If the last digit is 0 or 5
6	If the number is divisible by 2 and 3
7	cross off last digit, double it and subtract. Repeat if you want. If new number is divisible by 7, the original number is divisible by 7
8	If last 3 digits is divisible by 8
9	If the sum of the digits is divisible by 9
10	If the last digit is 0
11	Subtract the last digit from the number formed by the remaining digits. If new number is divisible by 11, the original number is divisible by 11
12	If the number is divisible by 3 and 4

Divisibility by 3

A whole number is said to be divisible by 3 if the sum of all digits of that whole number is a multiple of 3 or exactly divisible by 3.

- In 1377, the sum of all the digits = 1+3+7+7 = 18.
 - Since 18 is divisible by 3, it means 1377 is also divisible by 3.
 - Here, 1377 ÷ 3 = 459 is the quotient and the remainder is 0.

- Is 2130 divisible by 3?
 - In 2130, the sum of all the digits = 2+1+3+0 = 6.
 - Since 6 is divisible by 3, it means 2130 is also divisible by 3.
 - Here, 2130 ÷ 3 = 710 is the quotient and the remainder is 0.
- Is 3194 divisible by 3?
 - In 3194, the sum of all the digits = 3+1+9+4 = 17.
 - Since 17 is not divisible by 3, it means 3194 is not exactly divisible by 3 ⇒ 3194 ÷ 3 = 1064 is the quotient and the remainder is 2.

What is the Divisibility Rule of 4?

- According to the divisibility rule of 4, a <u>whole number</u> is said to be divided by 4 if it has fulfilled one of the two conditions:
- The last two digits in a 3-digit whole number are zeros this means the number has zeros at tens place and ones place.
- The last two digits of a whole number form a number that is exactly divisible by 4.
- Is 1124 divisible by 4?
 - In 1124, the last two digits at tens place and ones place form a number 24 which is divisible by 4 (24 ÷ 4 = 6)
 - Thus, 1124 is divisible by 4. 1124 ÷ 4 = 281

- a.) Is 117 divisible by 4?
 - In 1171 the last two digits at tens place and ones place form a number 71 which is not exactly divisible by 4 (71÷ 4 = 17 is quotient and remainder is 3) Thus, 1171 is not divisible by 4.
- b) Is 1300 divisible by 4?
 - In 1300 the last two digits at tens place and ones place are two zeros. That means 1300 is exactly divisible by 4.
 1300 ÷ 4 = 325 Thus, 1300 is divisible by 4.



Is 2455 divisible by 7?

- 245(5) \longrightarrow Multiply the last digit by 2
- 10 \longrightarrow Subtract the product (10) from 245

.....

- 235 → Is 235 a multiple of 7? We are unsure about it. Let us repeat the process further.
- 23(5) \longrightarrow Multiply the last digit by 2.
- 10 \longrightarrow Subtract the product (10) from 23

13 \rightarrow Is 13 a multiple of 7?



Divisibility by 8

Divisibility Rule of 8



a) The last 3 digits should be divisible by 8

83<u>416</u>

=> last 3 digits : 416 🗸

416 ÷ 8 = 52

... 83416 is divisible by 8

OR

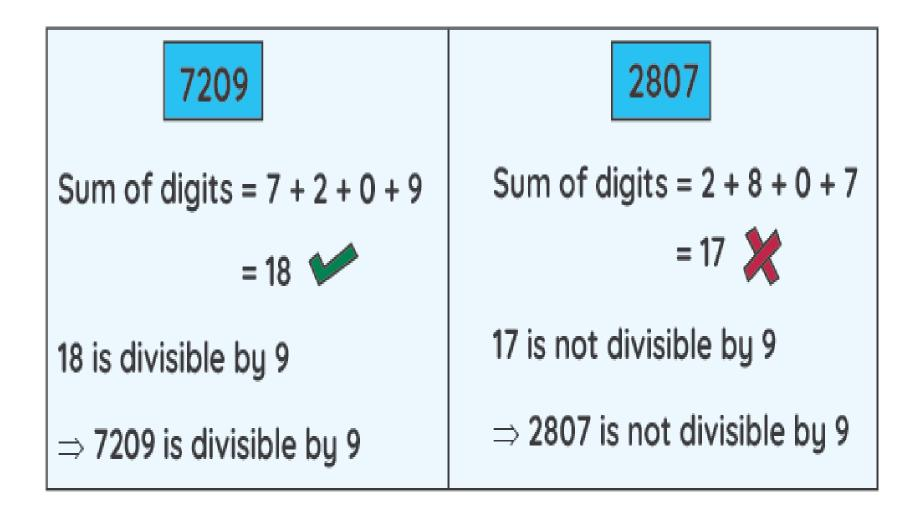
b) The last 3 digits should be 000

52<u>000</u>

- => last 3 digits : 000 🗸
 - .: 52000 is divisible by 8



Divisibility Rule of 9



Divisibility Rule of 11

Step 1: Start from the leftmost or the rightmost digit.

Step 2 : Find the sum of all the digits at the odd positions.

Step 3 : Find the sum of all the digits at the even positions.

Step 4 : Find the difference between the sum obtained in step 2 and step 3.

Step 5 : If the difference is 0 or a number that 11 can divide completely without leaving a remainder, then the number is divisible by 11.

- In the divisibility rule of 11, we check to see if the difference between the sum of the digits at the odd places and the sum of the digits at even places is equal to 0 or a number that is divisible by 11
- Number = 764852
- Let us check if divisibility by 11 is true.

Sum of the digits at odd places (from the left) = 7 + 4 + 5 = 16Sum of the digits at even places = 6 + 8+ 2 = 16Difference between the sum of the digits at odd and even places = 16 - 16, which is 0. Therefore, 764852 is divisible by 11.

- Which numbers below that divide the number 117,645.
- 3 4 5 8 9 11
- •
- •
- Which numbers below are factors of the number 3828.
- 2 3 4 5 8 9 10 11
- •
- •

- Suppose that a 6-digit number is divisible by 11. If the digits are rearranged to form a new number, is this new number also divisible by 11? If yes, give an explanation. If no, give a counterexample.
- The letters a and b are digits (i.e., 0, 1,...,9). Find an a and b so that 41a2330b0 is divisible by 8, but not divisible by 3.
- Find three pairs of digits a,b so that the number 5a31411b2 is divisible by 6, but is not divisible by 9. Explain your reasoning.
- •
- •
- •

• Suppose that a 6-digit number is divisible by 11. If the digits are rearranged to form a new number, is this new number also divisible by 11? If yes, give an explanation. If no, give a counterexample.

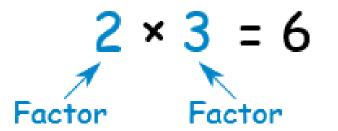
• Suppose that number is divisible by 3 and 9. If the digits are rearranged to form a new number, is this new number also divisible by 3 and 9? If yes, give an explanation. If no, give a counterexample

• The letters a and b are digits (i.e., 0, 1,...,9). Find an a and b so that 41a2330b0 is divisible by 8, but not divisible by 3.

• Find three pairs of digits a,b so that the number 5a31411b2 is divisible by 6, but is not divisible by 9. Explain your reasoning.

Prime Factorization

- A <u>Prime Number</u> can be divided evenly **only** by 1 or itself. And it must be a whole number greater than 1.
 - The first few prime numbers are: 2, 3, 5, 7, 11, 13, and 17
- "Factors" are the numbers you multiply together to get another number:



"Prime Factorization" is finding **which prime numbers** multiply together to make the original number.

• What are the prime factors of 12 ?

• It is best to start working from the smallest prime number, which is 2, so let's check:

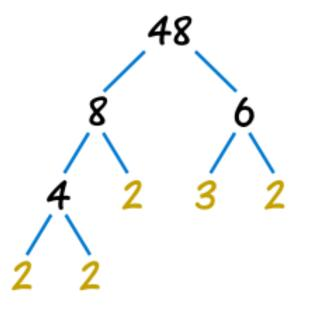
 $12 \div 2 = 6$

- Yes, it divided evenly by 2. We have taken the first step!
- But 6 is not a prime number, so we need to go further. Let's try 2 again: $6 \div 2 = 3$
- Yes, that worked also. And 3 is a prime number, so we have the answer:

 $12 = 2 \times 2 \times 3$

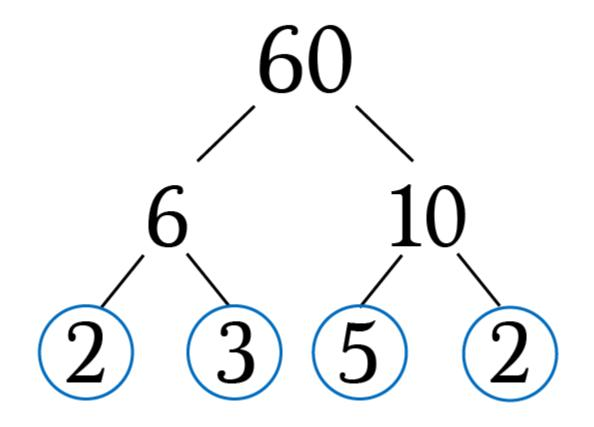
"Factor Tree" can help: find **any factors** of the number, then the factors of those numbers, etc, until we can't factor any more

- Example: 48
- **48 = 8 × 6**, so we write down "8" and "6" below 48
- Now we continue and factor 8 into 4 × 2
- Then 4 into **2** × **2**
- And lastly 6 into **3** × **2**
- •
- We can't factor any more, so we have found the prime factors.
- Which reveals that **48 = 2 × 2 × 2 × 2 × 3**
- (or **48** = **2**⁴ × **3** using exponents)



$$48 = 2 \times 2 \times 2 \times 2 \times 3$$

How many factors?

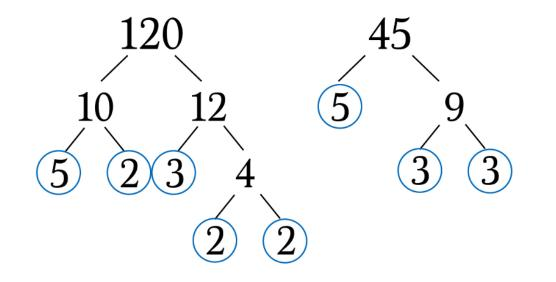


How many factors?

• 3640=

Finding the Greatest Common Factor

• The **GCF** is the largest number that divides into both values without a remainder. Let's find the **GCF of 120 and 45**.



• Step 2: Write out the prime factorizations for each.

$$2^3 \cdot 3 \cdot 5$$
 and $3^2 \cdot 5$

Step 3: The GCF will be the prime factors that are common to both factorizations multiplied together.
 In this example, both factorizations have one 3 and one 5, therefore the GCF is 3 x 5 or 15.

gcf (120, 45) = $3 \cdot 5 = 15$

• Note: The Greatest Common Factor and Greatest Common Divisor are exchangeable terms.

• GCF for 48 and 90

The LCM, least common multiple, is smallest value that two or more numbers multiply into. Let's find the LCM of 120 and 45.

• Begin by using factor trees to write out each number's prime factorization. We have already found the prime factorizations for 120 and 45:

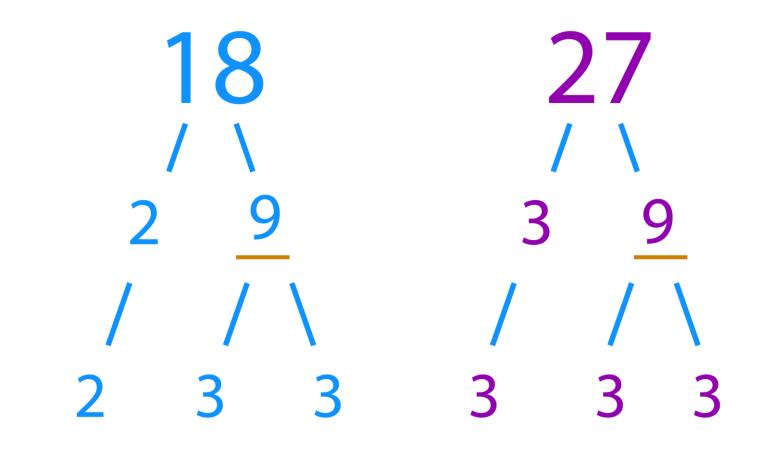
$$2^3 \cdot 3 \cdot 5$$
 and $3^2 \cdot 5$

• The LCM will be the product of the largest multiple of each prime that appears on at least one list. For example we have a 2, 3 and 5, so I'll choose the largest multiples of each and find their product.

$$2^3 \cdot 3^2 \cdot 5 = 8 \cdot 9 \cdot 5 = 360$$

• Therefore the least common multiple of 120 and 45 is 360.

What is the highest common factor and the lowest common multiple between 18 and 27



• LCM 48 and 90

• Use the prime factorizations to find GCF and LCM of 28, 49, and 63.

• Use prime factorizations to compute the GCF and LCM of (42,63,210)

• Find GCF(2772,2940) and LCM(2772,2940)


• Use the prime factorizations to find GCF and LCM of 28, 49, and 63.

• Use prime factorizations to compute the GCF and LCM of (42,63,210)

• Find GCF(2772,2940) and LCM(2772,2940)

• At a summer camp, chocolate milk is served every other day, corn is served every 4 days and pizza every 7 days. Today all three were served. What is the smallest number of days until all three are served again?

• The organizers of a gymnastics event wish to arrange the participants in neat rows. They try rows of 2, 3, 4, 5, 6, 7 and 8, but in each case there is one gymnast left over. There are fewer than 1000 gymnasts in all. How many are there? Explain your reasoning. (Hint: What if 1 gymnast left the room?)



Graphs

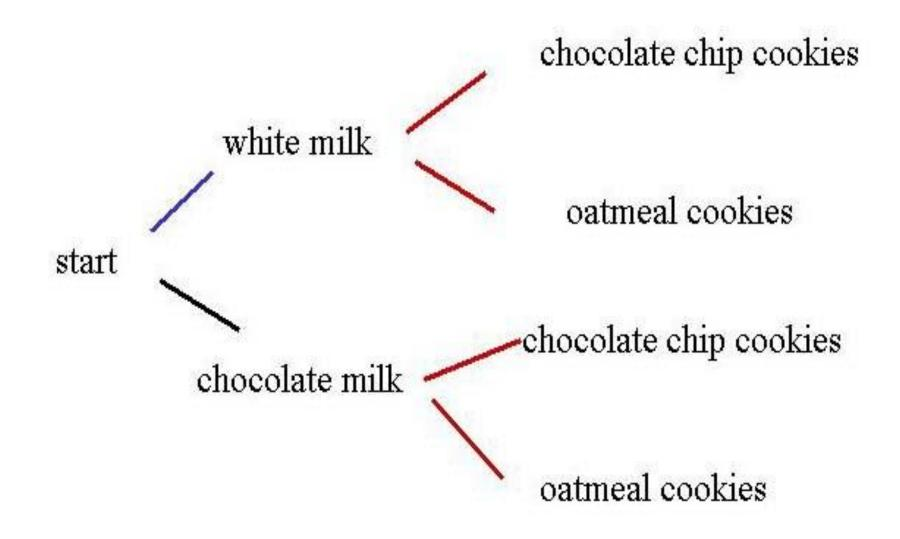
- More exactly, a graph consists of a set of nodes (also known as points, or vertices) with some pairs of these (not necessarily all pairs) connected by edges.
- The set of nodes of a graph G is usually denoted by V; the set of edges, by E. Thus we write G = (V,E) to indicate that the graph G has node set V and edge set E.

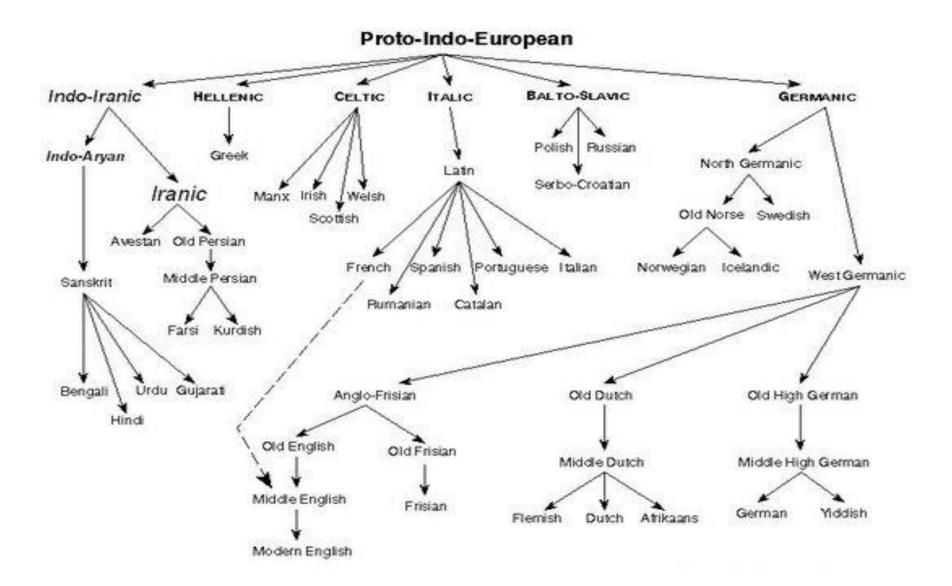
Trees

- A graph G = (V,E) is called a *tree* if it is connected and contains no cycle as a subgraph.
- A graph G is a tree if and only if it is connected, but deleting any of its edges results in a disconnected graph.

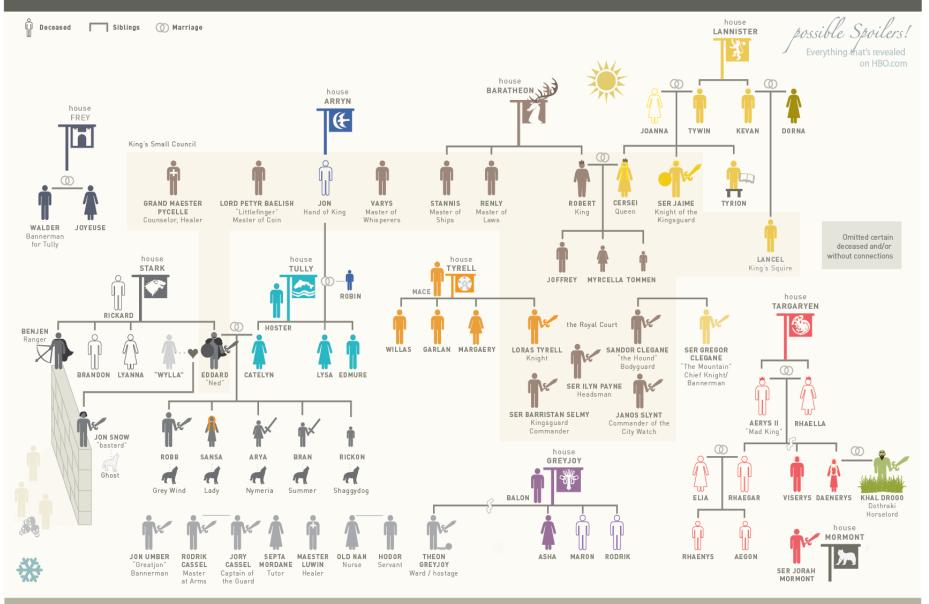
What is a Tree Diagram?

A tree diagram is simply a way of representing a sequence of events. Tree diagrams are particularly useful in probability since they record all possible outcomes in a clear and uncomplicated manner.





HBO's Game of Thrones : Illustrated Guide to Houses

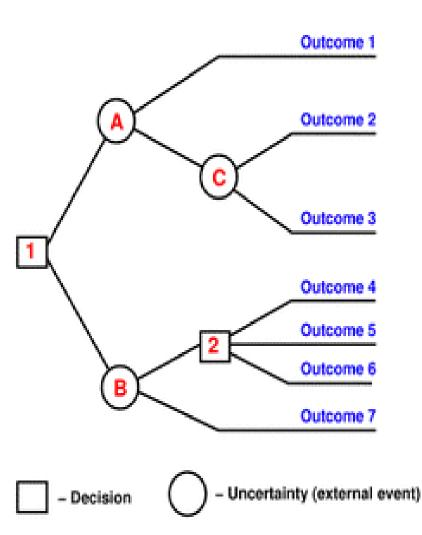



Source: http://www.hbo.com/game-of-thrones/

Created by Magdalena Maslowska http://hauteslides.com

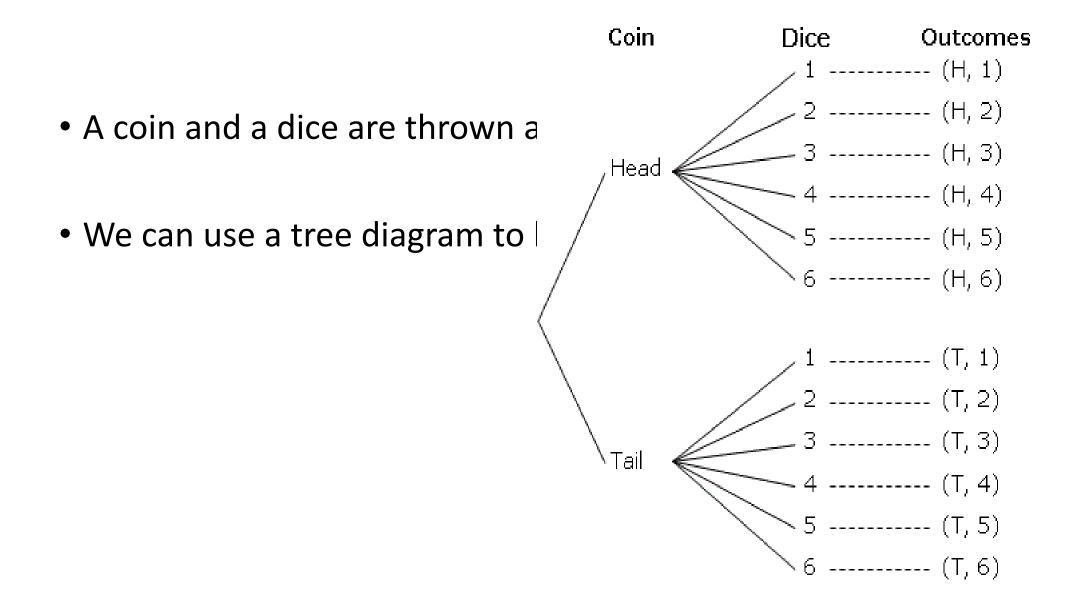
Decision Tree

 Decision Trees help you choose between multiple outcomes/courses you might take. They are very visual and help the user understand the risks and rewards associated with each choice.

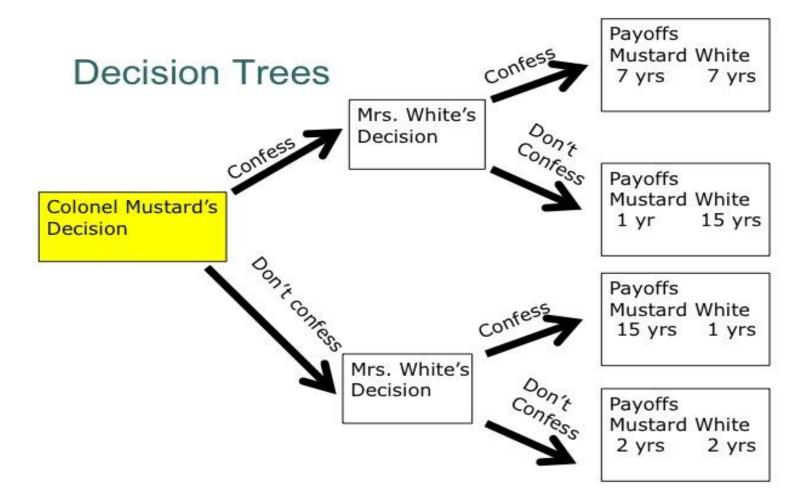




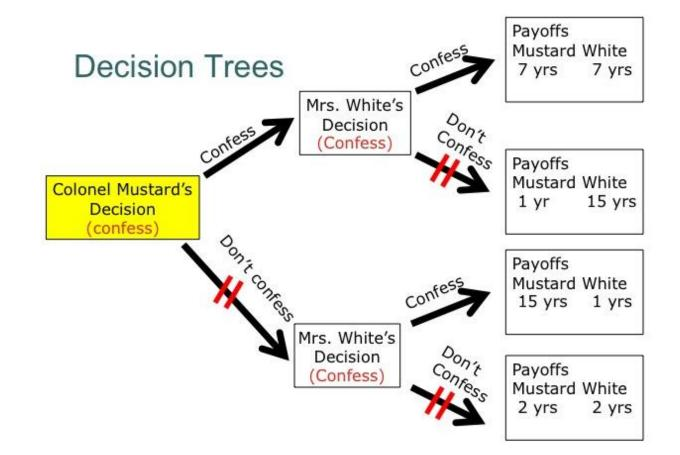
- A coin and a dice are thrown at random. Find the probability of:
- a) getting a head and an even number
- b) getting a head or tail and an odd number
- Solution:
- We can use a tree diagram to help list all the possible outcomes.



Decision Tree Sequential

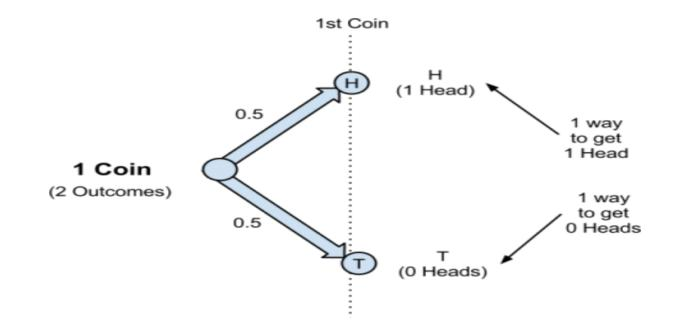


Solution: both confess



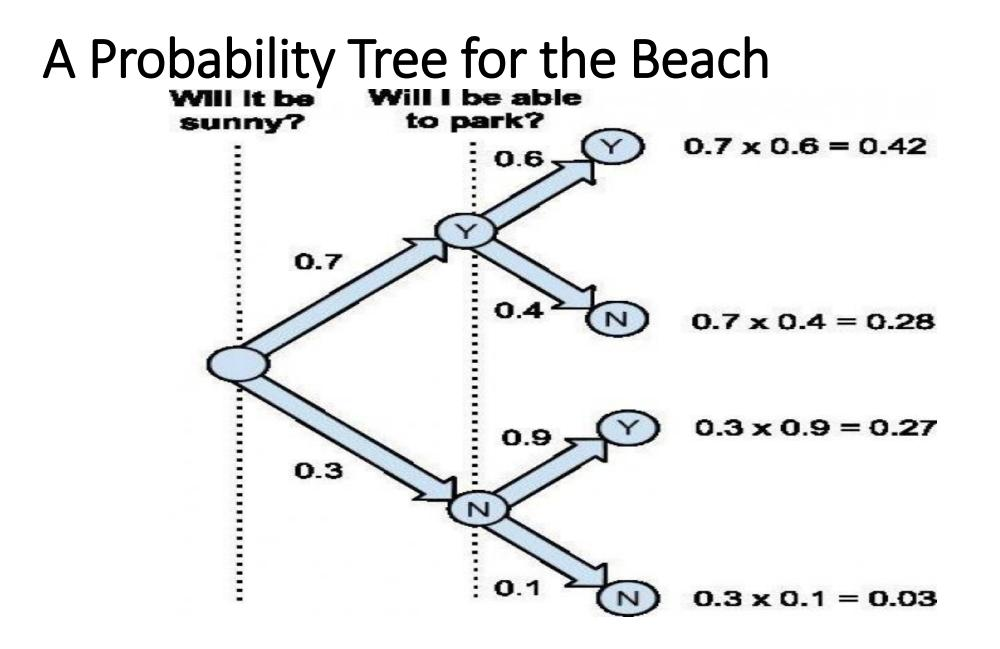
What Is Probability?

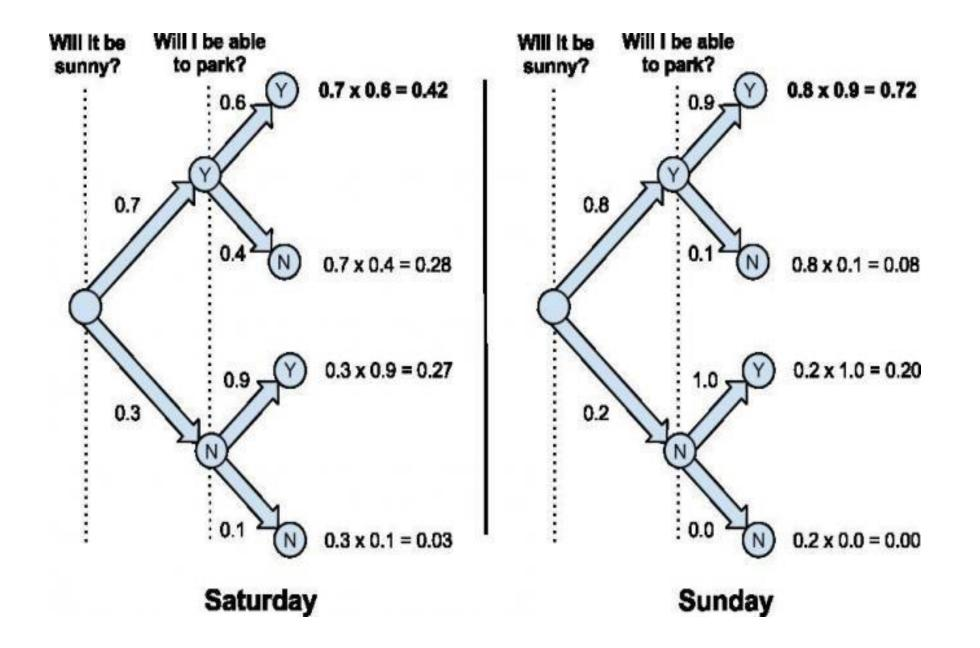
- Probabilities are decimal numbers or fractions between 0 and 1. The higher the probability (meaning the closer to 1), the more likely it is that whatever we're talking about will actually happen.
- When we toss a single coin there are exactly 2 possible outcomes—heads or tails—which we'll abbreviate as "H" or "T."



Probability Tree

 Many factors that influence your decisions can be translated into probabilities. Which means that we can use these factors to draw a probability tree to help us make decisions





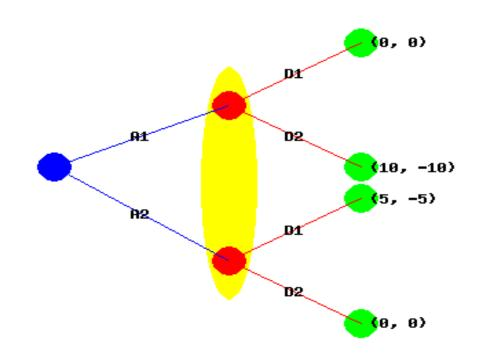
Colonel Sotto has two "pure strategies," Attack City I and Attack City II; Colonel Blotto has two "pure strategies," Defend City I and Defend City II. Each Colonel weighs each pure strategy against his enemy's pure strategies

Attack and Defense Tableau		Colonel Blotto	
		Defend City I D1	Defend City II D2
Colonel Sotto	Attack City I A1	0	10
	Attack City II A2	5	0

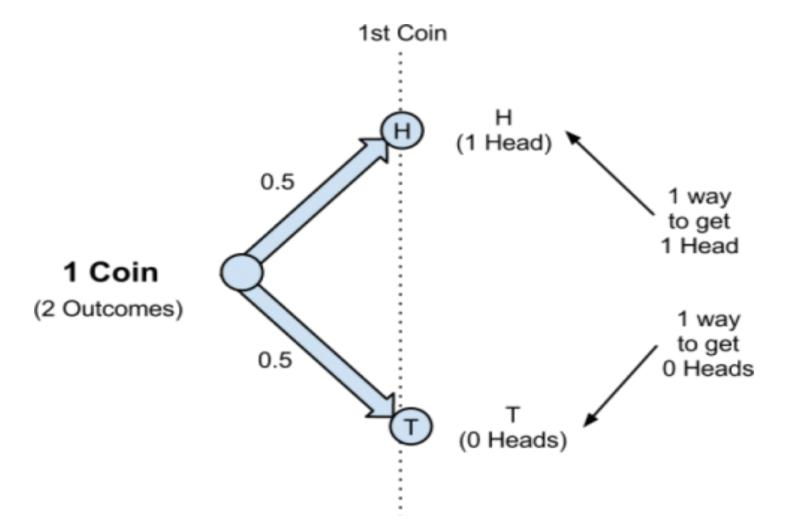
 Both probabilities for each Colonel must add-up to one. Therefore, the optimal strategy for Colonel Blotto is to defend City I with probability 2/3, and to defend City II with probability 1/3. In the meantime, the optimal strategy for Colonel Sotto is to attack City I with probability 1/3, and to attack City II with probability 2/3.

Decision Tree: simultaneous

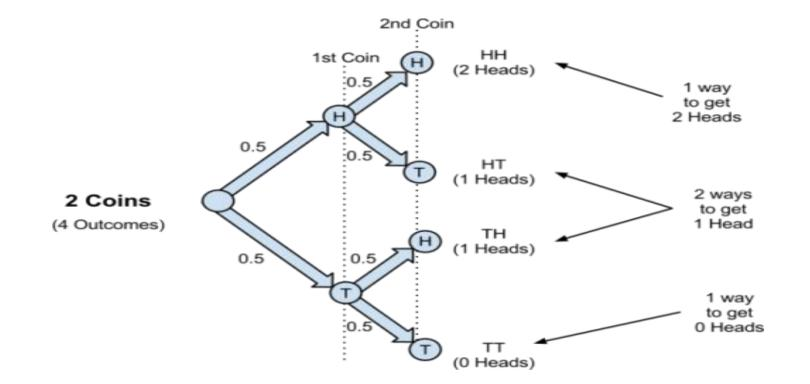
Egwald Game Theory Colonel Blotto Game Tree



Coin Problem

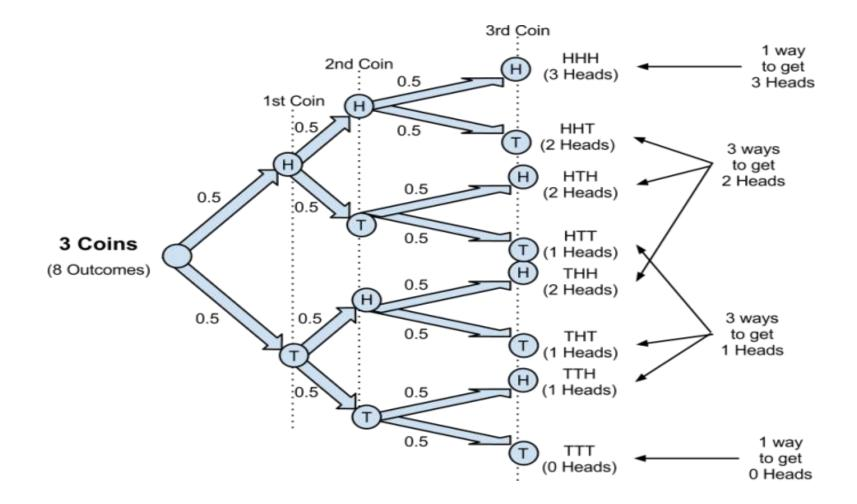


• Thinking about 1 coin is almost too easy, so let's move on to 2 coins

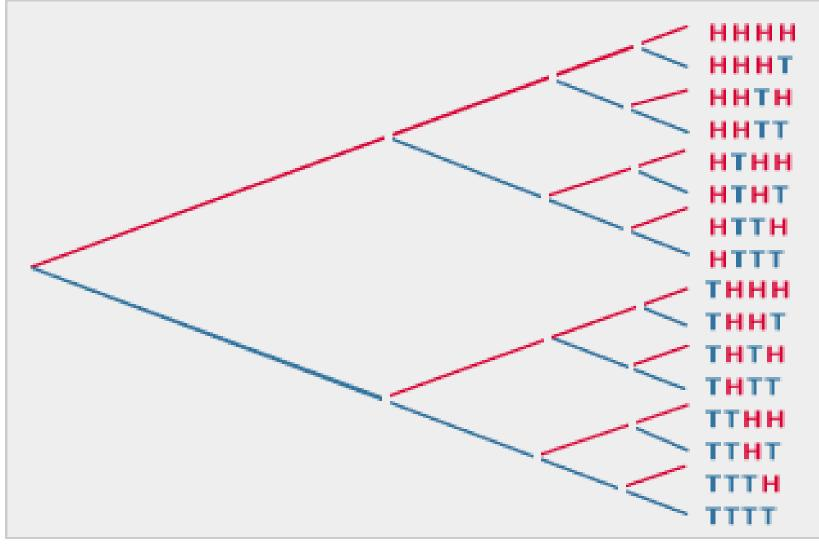


• There are 4 possible outcomes when tossing 2 coins. And there are! HH, HT, TH, or TT.

• Let's try tossing 3 coins at once.

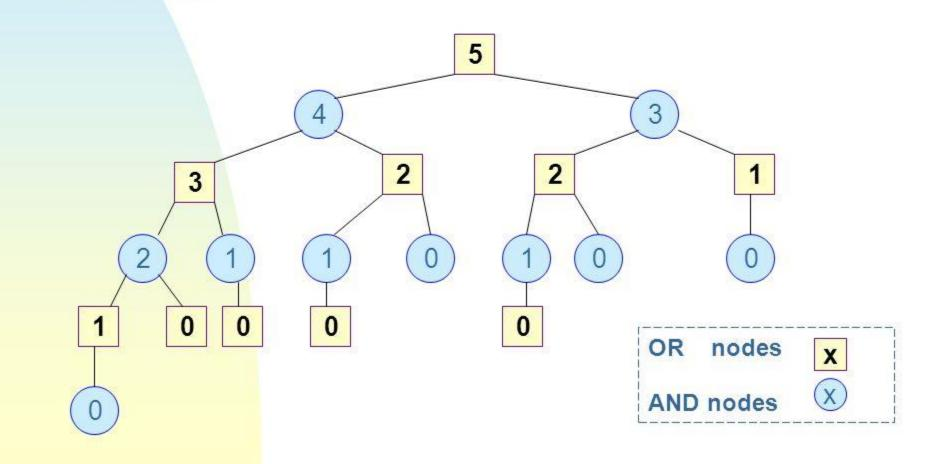


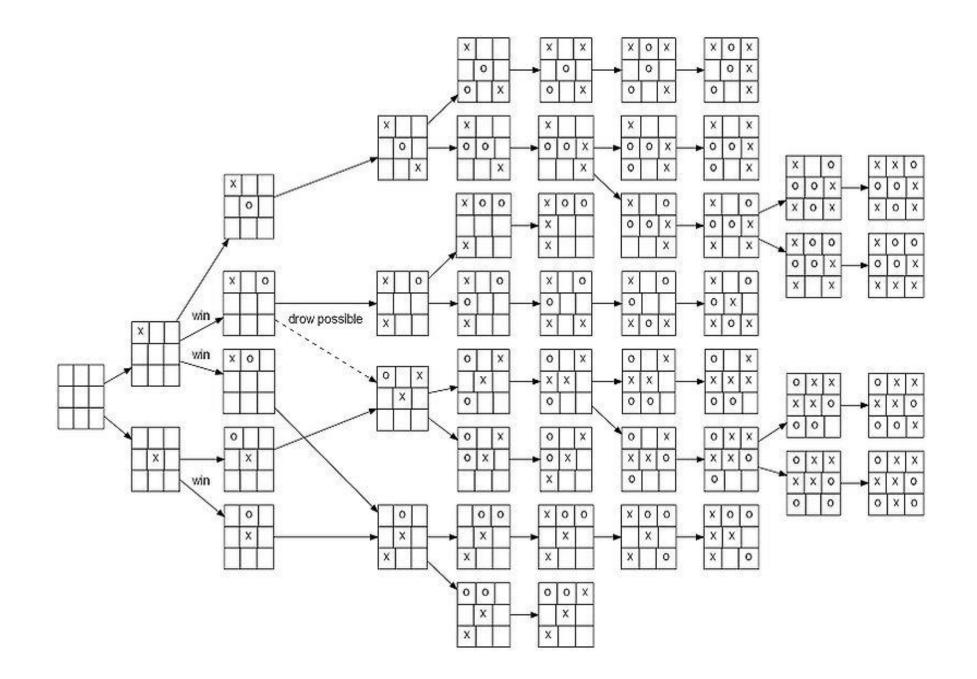
4 coin toss



Two-Player Game Trees

- The most common source of AND/OR graphs is 2-player perfect-information games.
- <u>Example</u>: Game Tree for 5-Stone Nim:





Why are the divisibility test true? Use the division Lemma.

Proof of the test for <u>2</u>: By place value, any number n can be written

 $n = \frac{10a + b}{7}$ This is the test #, i.e. $\frac{2 (5a)}{5}$, so it it is the last digit. is div. by 2.

By the Division Lemma,

$$n is div. by 2 \iff b is div. by 2$$

 $\iff b = 0, 2, 4, 6, 8$

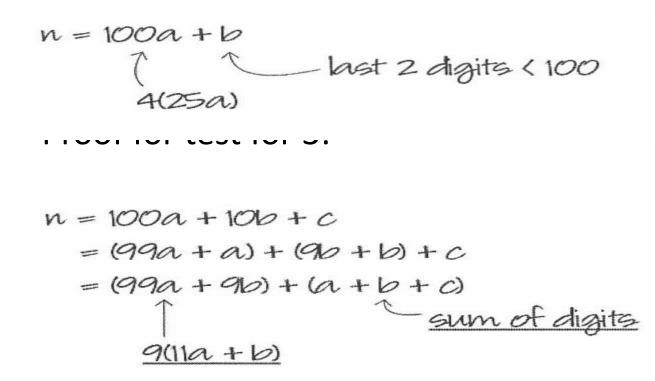
• Example:

$$124 = 12 \times 10 + 4$$
, and so forth.]

Other proofs are similar:

1. Use place value to break # into the test case and a # which is div. by test #, and 2. Apply Division Lemma.]

• Proof for test for 4:





- <u>https://www.wikijob.co.uk/content/aptitude-tests/test-types/how-solve-questions-about-ratios#what-is-a-ratio</u>
- <u>https://www.onlinemathlearning.com/unit-rate-6rp2.html</u>
- http://mathrescue.blogspot.com/2012/04/algebra-rate-problemspart-2.html

- <u>https://www.onlinemathlearning.com/fraction-math.html</u>
- https://www.onlinemathlearning.com/fractions-word-problems.html